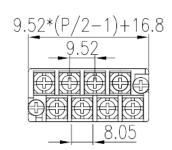


4DSDCC-01-XX

Barrier Terminal Blocks > Pluggable





The web catalog is for reference only. Dinkle remains the right of product modification and engineering change of the design.

The final product is made according to engineering drawing.

Product Description

Pitch: 9.50 mm, M3.5, 300V, 15A

General information

Short description	Barrier terminal blocks , Screw connection
Category	Pluggable terminal blocks
Pitch (mm)	9.52
Color	Black(default)
Connection method	Screw connection
Type of locking	With screw flange
Pin demensions (Thickness x Width)(mm)	0.8x1.1
PCB hole diameter (mm)	1.6~1.7
Level	Double level

Material information

Insulation material	PBT
Insulation material group	IIIa
Flame retardant rating , compliant with UL94	V0
Conductor material	Copper Alloy
Plating of conductor surface	Gold plated



Connection data-IEC

Rated voltage (V)	250	
Rated current (A)	24	
Rated voltage (II/2)(V)	250	
Rated voltage (III/2) (V)	250	
Rated voltage (III/3)(V)	160	
Rated impulse voltage (II/2)(KV)	4	
Rated impulse voltage (III/2)(KV)	4	
Rated impulse voltage (III/3)(KV)	4	
Conductor cross section solid. min (mm²)	0.75	
Conductor cross section solid.max (mm²)	1.5	
Conductor cross section stranded. min (mm²)	0.75	
Conductor cross section stranded. max (mm²)	1.5	
2 conductors with same cross section, solid, max (mm²)	1.5	
2 conductors with same cross section, stranded, max (mm²)	1.5	
Screw thread	M3.5	
Slotted screwdriver size (Blade thickness x Width)(mm)	0.8x4.0	
Philips screwdriver size	PH2	
Rated torque (N.m)	1.4	
Recommend tightening torque. min (N.m)	0.8	
Recommend tightening torque. max (N.m)	1.4	
Stripping Length (mm)	8~9	

Connection data-UL

Rated voltage (UL/CUL Group B)(V)	300
Rated current (UL/CUL Group B)(A)	15
Min. solid wire connection (AWG) acc. to UL/CUL	18
Max. solid wire connection AWG acc. to UL/CUL	14
Min. stranded wire connection AWG acc. to UL/CUL	18
Max. stranded wire connection AWG acc. to UL/CUL	14

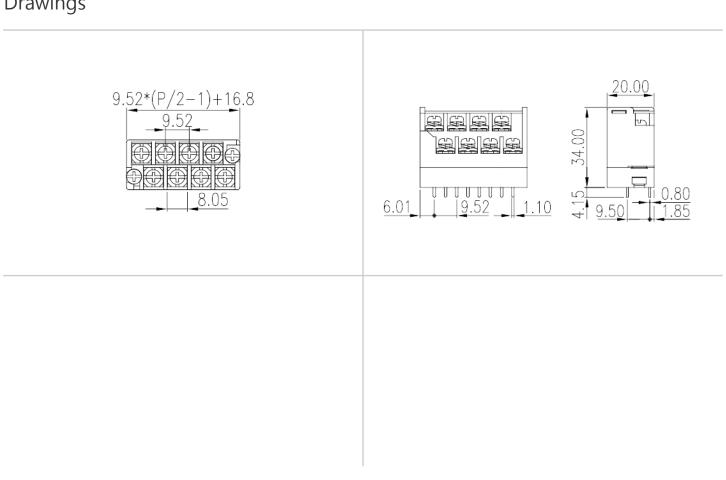
Environment & Safety

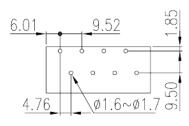
Back of the hand protection (YES or NO)	YES
Operating temperature. max (°C)	130



Operating temperature. min (°C)	-40
UL Recognized	
Wire Range (Group B)(AWG)	18~14
Rated voltage (Group B)(V)	300
Rated current (Group B)(A)	15
CUL Recognized Wire Range (Group B)(AWG)	18~14
Rated voltage (Group B)(V)	300
Rated current (Group B)(A)	15
VDE Approval	
Wire Range (mm²)	0.75~1.5
Rated voltage (V)	250

Drawings





Approvals







