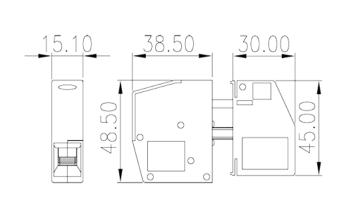


PPAC-25

PCB Terminal Blocks > Panel Feed-Through Blocks





The web catalog is for reference only. Dinkle remains the right of product modification and engineering change of the design.

The final product is made according to engineering drawing.

Product Description

M5, 600V, 115A

General information

Short description	Panel Feed-Through, Screw Connection
Category	Panel Feed-Through
Color	Grey (default)
Connection method	Screw connection
Type of locking	Without
Length (mm)	15.1
Width (mm)	38.5+30
Height (mm)	48.5
Number of positions	1P

Material information

Insulation material	PA
Insulation material group	I
Flame retardant rating , compliant with UL94	V0
Insulation resistance	□500MΩ at DC 500V
Conductor material	COPPER ALLOY



Plating of conductor surface	Tin PLATED	
Connection data-IEC		
Rated voltage (V)	600	
Rated current (A)	115	
Rated voltage (III/3)(V)	800	
Rated impulse voltage (III/3)(KV)	8	
Conductor cross section solid. min (mm²)	6	
Conductor cross section solid.max (mm²)	35	
Conductor cross section stranded. min (mm²)	6	
Conductor cross section stranded. max (mm²)	35	
Conductor cross section flexible, with min ferrule without plastic sleeve (mm²)	6	
Conductor cross section flexible, with max ferrule without plastic sleeve (mm²)	16	
Conductor cross section flexible, with min ferrule with plastic sleeve (mm²)	6	
Conductor cross section flexible, with max ferrule with plastic sleeve (mm²)	16	
2 conductors with same cross section, solid, min (mm²)	6	
2 conductors with same cross section, solid, max (mm²)	10	
2 conductors with same cross section, stranded, min (mm²)	6	
2 conductors with same cross section, stranded, max (mm²)	10	
2 conductors with same cross section flexible, with min ferrule without plastic sleeve (mm²)	0.5	
2 conductors with same cross section flexible, with max ferrule without plastic sleeve (mm²)	10	
2 conductors with same cross section flexible, min twin ferrules with plastic sleeve (mm²)	0.5	
2 conductors with same cross section flexible, max twin ferrules with plastic sleeve (mm²)	6	
Screw thread	M5	
Philips screwdriver size	PZ2	
Rated torque (N.m)	3.38~3.9	
Recommend tightening torque. min (N.m)	2	
Recommend tightening torque. max (N.m)	3.9	
Stripping Length (mm)	19	

Connection data-UL

Rated voltage (UL/CUL Group B)(V)	600
Rated current (UL/CUL Group B)(A)	115
Rated voltage (UL/CUL Group C)(V)	600
Rated current (UL/CUL Group C)(A)	115
Rated voltage (UL/CUL Group D)(V)	600
Rated current (UL/CUL Group D)(A)	5
Min. solid wire connection (AWG) acc. to UL/CUL	8
Max. solid wire connection AWG acc. to UL/CUL	2
Min. stranded wire connection AWG acc. to UL/CUL	8
Max. stranded wire connection AWG acc. to UL/CUL	2

Environment & Safety

Back of the hand protection (YES or NO)	YES
Finger protection (YES or NO)	YES
Operating temperature. max (°C)	120
Operating temperature. min (°C)	-40

UL Recognized

Wire Range (Group B)(AWG)	8~2
Rated voltage (Group B)(V)	600
Rated current (Group B)(A)	115
Wire Range (Group C)(AWG)	8~2
Rated voltage (Group C)(V)	600
Rated current (Group C)(A)	115

CUL Recognized

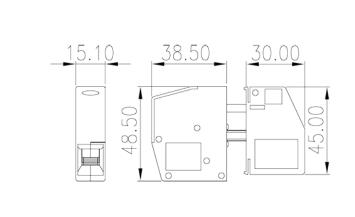
Wire Range (Group B)(AWG)	8~2
Rated voltage (Group B)(V)	600
Rated current (Group B)(A)	115
Wire Range (Group C)(AWG)	8~2
Rated voltage (Group C)(V)	600
Rated current (Group C)(A)	115

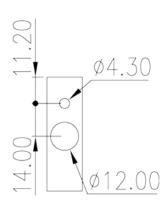
VDE Approval



Wire Range (mm²)	6~35
Rated voltage (V)	800
Rated current (A)	125

Drawings





Approvals







