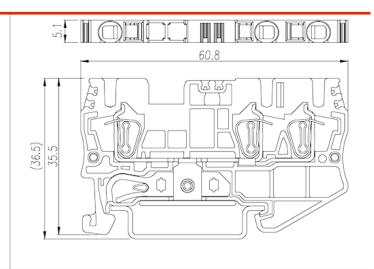


AK2.5-TN-PE

DIN Rail Terminal Blocks > Spring Clamp Connection





The web catalog is for reference only. Dinkle remains the right of product modification and engineering change of the design.

The final product is made according to engineering drawing.

Product Description

Green-Yellow (default)

General information

Short description	DIN Rail terminal blocks, Grounding terminal blocks
Category	Grounding terminal blocks
Color	Green-Yellow (default)
Connection method	Spring Clamp Connection
Type of locking	Rail Mounting
Length (mm)	60.8
Width (mm)	5.1
Height (mm)	35.5
Level	Single level
Connection points	3

Material information

Insulation material	PA
Insulation material group	I
Flame retardant rating , compliant with UL94	V0

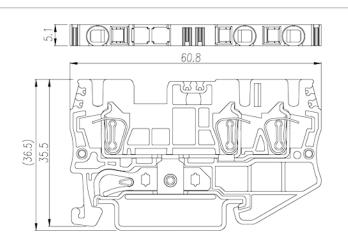
Insulation resistance	≥500MΩ at DC 500V	
Connection data-IEC		
Rated voltage (V)	800	
Rated voltage (III/3)(V)	800	
Rated impulse voltage (II/2)(KV)	8	
Rated impulse voltage (III/2)(KV)	8	
Rated impulse voltage (III/3)(KV)	8	
Conductor cross section solid. min (mm²)	0.2	
Conductor cross section solid.max (mm²)	4	
Conductor cross section stranded. min (mm²)	0.2	
Conductor cross section stranded. max (mm²)	2.5	
Conductor cross section flexible, with min ferrule without plastic sleeve (mm²)	0.25	
Conductor cross section flexible, with max ferrule without plastic sleeve (mm²)	1.5	
Conductor cross section flexible, with min ferrule with plastic sleeve (mm²)	0.25	
Conductor cross section flexible, with max ferrule with plastic sleeve (mm²)	1.5	
Slotted screwdriver size (Blade thickness x Width)(mm)	0.6x3.5	
Stripping Length (mm)	10	
Mounting rail	TS-35	
End cover plate required	YES	
Grounding connections	YES	
Connection data-UL		
Rated voltage (UL/CUL Group B)(V)	600	
Rated voltage (UL/CUL Group C)(V)	600	
Min. solid wire connection (AWG) acc. to UL/CUL	30	
Max. solid wire connection AWG acc. to UL/CUL	12	
Min. stranded wire connection AWG acc. to UL/CUL	30	
Max. stranded wire connection AWG acc. to UL/CUL	12	
Environment & Safety		
Back of the hand protection (YES or NO)	YES	
Finger protection (YES or NO)	YES	

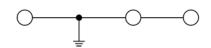


Operating temperature. max (°C)	120	
Operating temperature. min (°C)	-40	
UL Recognized		
Wire Range (Group B)(AWG)	30~12	
Rated voltage (Group B)(V)	600	
Wire Range (Group C)(AWG)	30~12	
Rated voltage (Group C)(V)	600	
CUL Recognized		
Wire Range (Group B)(AWG)	30~12	
Wire Range (Group B)(AWG) Rated voltage (Group B)(V)	30~12 600	

Drawings

Wire Range (mm²)





0.2~2.5

circuit diagram

Approvals









