CFI-40 4 DIGITAL FIELD Indicator

■ FEATURE

- Measuring loop current 4~20 mA (2 wired transmitters)
- High accuracy and resolution (9999 digits LED)
- User function, easily programmed by the front panel
- Two photo couple for alarm outputs



■ ORDERING INFORMATION



■ TECHNICAL DATA

Accuracy: $\leq \pm 0.2\%$ F.S. ± 1 digit About 5 cycles/sec.

Front panel

Display: Range: -1999~+9999

Measuring value: 0.32" red high bright LED Alarm output indication: decimal point of LED

Over-range indication: "oFL "display
Under-range indication: "-oFL "display

Operation key: Two key (Push-button): Up / Down

User functions

Alarm function:

Scaling function: H5 (High Scale): -1999 ~ +9999

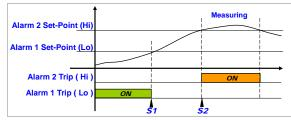
L5 (Low Scale): -1999 ~ +9999

dP (Decimal point): 0000/000.0/00.00/0.000

Rub (Average): 1 ~ 9 cycles H ./L.o.: Settable Hi trip or Low trip

Two Set-Points from -1999~+9999 **HY** (Hysteresis): 0 ~ 9999

Alarm outputs: Two photo couples for two set-points DC supply: 12~30Vdc, 50mA max



Power

Power Supply: Powered from current loop

Power Drift: ≤ 4.5V, 3mA

Back up memory: By EEPROM

Environmental

Operating temperature: 0~60 °C

Operating relative humidity: 20~90 %RH, non-condensing

Temperature coefficient: \leq 100 PPM/°C (0 ~ 50°C); \leq 50 PPM/°C (23 ±3°C)

Storage temperature: -10~70 °C

Specification

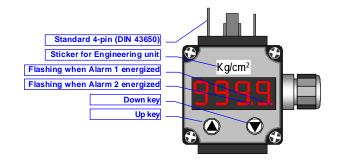
RFI/EMI: EN50081-1, EN50082-2
Protection: Front panel: IP52

Mechanical

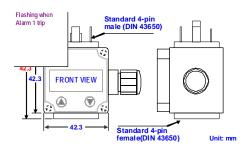
<u>Dimensions:</u> 42(W) x 42(H) x 49(D)mm <u>Mounting:</u> Fitted with DIN 43650 connector

<u>Case Material:</u> ABS fire-protection <u>Weight:</u> About 200g

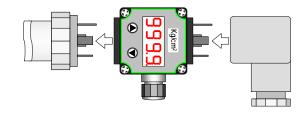
■ FRONT PANEL



DIMENSIONS



■ INSTALLATION



■ CONNECTION DIAGRAM



